


## INTRODUCTORY NOTE

#### Scott Moore Mood Media Global Chief Marketing Officer



As the world slowly starts to come out of the COVID pandemic and settles back into a "normal" shopping mentality, it begs the question: what is "normal" now? Are shoppers going to behave as though the pandemic never happened, or will some of the attitudes and behaviors they adopted during the pandemic remain with them long into the future?

This month (June 2021), as a follow-up to a September 2020 study in which we asked 8,000 consumers in four different parts of the world about their shopping activities during the pandemic, we asked 8,000 consumers in those same countries – the US, UK, France and China – how they're feeling and behaving today.

In the majority of cases, shoppers around the globe say it "feels good" or "feels really good" to return to physical stores and experience the things they say they most missed – and most enjoy – about brick and mortar retail vs online shopping: the ability to touch and try products, the instant gratification of taking something home immediately, the joy of discovery when shopping as a leisure activity, and the fun of shopping with friends or family.

80% of all shoppers say they are now comfortable or "very comfortable" returning to physical stores, even though some still worry a bit about catching Covid-19 (32% "somewhat agree" that they still worry, while 16% "strongly agree). 65% of shoppers say they're not yet visiting stores as frequently as they did before Covid-19 happened, but 29% say they're spending more money per visit (46% say they're spending "more or less the same").

While 46% of all shoppers say they miss the pre-pandemic world in which "I didn't have to wear a mask," there are some habits they've embraced as a result of COVID and would like to see continue. 38% would like stores to continue offering hand sanitizers at entrances, and 31% say they enjoy the merging of physical and digital and want click-and-collect (or curbside pickup) to remain in place.

It seems that consumers grew most comfortable with changes in their grocery shopping habits, as 24% now say they would rather continue shopping online for groceries than return to stores. Again, this appears to be a growing indication of consumer comfort levels with the merging of physical and digital commerce.

With so many consumers eager to "feel good" about shopping again, now is the time for retailers to rise to the occasion and ensure that they're delivering an elevated Customer Experience. Your shoppers are ready to embrace you. Are you ready for them?

If you'd like to elevate your Customer Experience to ensure you're providing an engaging and enriching shopping experience, please contact Mood Media today. CONSUMERS GLOBALLY FEEL COMFORTABLE ABOUT RETURNING TO PHYSICAL STORES



of consumers globally feel comfortable visiting physical stores now, up from 71% in 2020.

Shopping in-store feels good for more than half of global consumers (54%) - (33%) of them declaring it feels really good



# SHOPPING FEELS GOOD



86%

76%

5%

Consumers in the US are the most comfortable with in-store shopping as of mid-2021, at 86%, up from 68% in September 2020.



While in 2020 the UK was the most cautious about returning to the physical retail space, consumer confidence has since jumped from 62% to 76%.



Only **5% globally cite not feeling comfortable at all** about returning to stores, while **16% report feeling not very comfortable doing so.** 

# SHOPPING IN STORES FEELS GOOD FOR MORE CONSUMERS NOW, DESPITE REMAINING CONCERN OF CATCHING COVID-19

54%

Shopping in physical stores feels good for more than half of global respondents, with one-third (33%) of these consumers declaring it feels really good.

— 0| G T

54%

MOOD:MEDIA

of consumers globally are still **worried about catching COVID-19 when visiting physical stores** (in line with 2020 results at 49%)

48%

Least worried about catching the virus in-store

Most concerned about catching the virus in-store 25-34 YEARS OLD - 53% 16-24 YEARS OLD - 46%

French - 30%

Chinese - 50%

Over half (54%) now report having a positive experience in-store, compared with 24% who cite a more negative store experience.



The most feel-good consumers when it comes to in-store shopping are the Chinese (69%) and Americans (62%), with half of the latter declaring it feels really good.

ONLY 6% OF CONSUMERS GLOBALLY HAVE YET TO RETURN TO PHYSICAL STORES.



# CONSUMERS' SPENDING HABITS ARE RETURNING TO PRE-PANDEMIC LEVELS

The majority of global respondents cite they are spending around the same amount of time and money in-store as before the pandemic (29%).

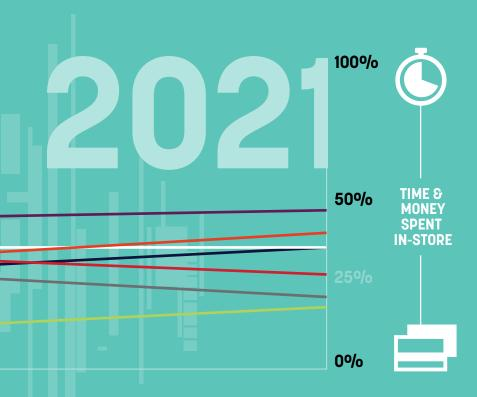
17% of global consumers are now spending more time and money in-store compared to their pre-pandemic levels, versus just 3% who cited this in September 2020.

Consumers who reported spending more compared to before the pandemic increased from 23% in September 2020 to 29% in June 2021.

Consumers spending the same as before the pandemic increased from 40% to 46%.

The steepest increase in consumer spending compared to before the pandemic is seen in the US, up from 26% in 2020 to 37% in 2021.





Respondents who cited spending less compared to before the pandemic decreased from 38% in 2020 to 25% today.

20% of consumers globally report spending both less money and less time shopping in-store than before COVID-19, down from 31% in 2020.

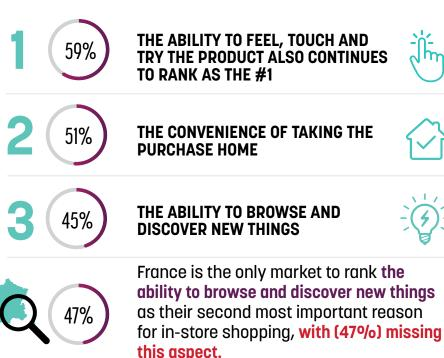
**CONSUMERS HAVE** MISSED THE SOCIAL AND LEISURELY SIDE OF SHOPPING, WITH THE SENSES STILL THE MAIN DRIVER FOR **DECIDING TO BUY IN STORES** 



The possibility of touching and trying

products on the spot is what global consumers found they couldn't replace and missed the most when stores were closed.

#### **DRIVERS DECIDING TO BUY IN STORES VERSUS ONLINE**



#### WHAT SHOPPERS MISSED



32% OF GLOBAL **CONSUMERS DECLARE** HAVING MISSED THE LEISURELY SIDE OF SHOPPING IN STORES. CHINESE CONSUMERS HAVE MISSED THIS **ASPECT EVEN MORE** (40%), WITH 16-24 YEAR-OLDS HAVING **MISSED IT THE MOST** GLOBALLY (34%).





Global shoppers cite they have missed visiting Shopping Malls (38%)) and Fashion and Clothing Stores (36%)) the most during the pandemic. Shopping Malls are also ranked as the top spot missed by Chinese (61%) and US respondents (40%).

#### French consumers have missed Fashion Stores the most (46%), followed by the Brits (30%). In the US, Grocery

Stores are the second

most missed store type

to visit (30%), despite them largely remaining

open to the public.

Fashion and Clothing Retailers is also the top pick among women in France (59%) and women in the UK (43%).

 For men, Fashion and Clothing Retailers is the most-missed store of choice in France (33%) while Shopping Malls takes the lead among men in China (57%), the US (32%), and the UK (21%).

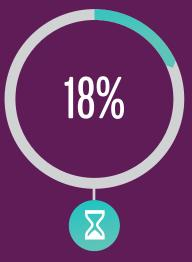




► OF CONSUMERS GLOBALLY EXPECT THEIR SHOPPING HABITS TO GO BACK TO PRE-PANDEMIC LEVELS BY THE END OF 2021



Global respondents report their shopping habits have already returned to pre-pandemic levels.



Expect it will take at least another year - until the summer of 2022 - before their shopping habits return to pre-pandemic norms.

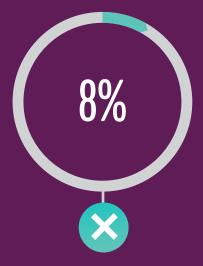




The least optimistic group is the UK, with 14% saying their habits will never return to pre-pandemic levels.



The most optimistic group are US males, with 74% expecting their habits to go back to pre-pandemic levels by the end of this year (2021).



Only 8% of global consumers never expect their shopping habits to return to pre-pandemic levels.

# NEW NORMAL, NEW HABITS

as a result of the pandemic for nearly 8 out of 10 consumers globally, with over one-quarter of them declaring they have changed their habits a lot (27%).

SHOPPING HABITS HAVE

CHANGED

>27% HAVE CHANGED THEIR HABITS "A LOT"



47%

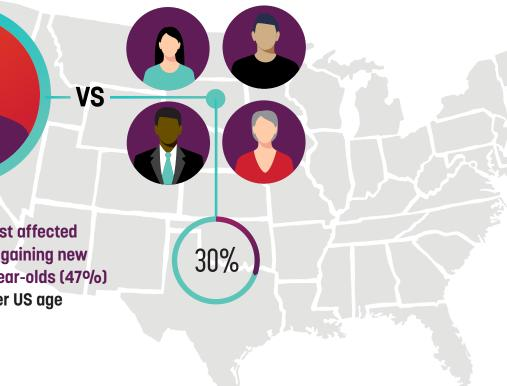
In the US, the most affected group in terms of gaining new habits is 35-44 year-olds (47%) compared to other US age groups (30%).





Consumers in the US declare that their shopping habits have changed a lot - more than any other country surveyed (34% of US respondents versus 27% of respondents globally).










**Consumers feel the least** comfortable purchasing automobiles online, with only 7% of global respondents saying they would prefer to purchase online versus going to the physical store.



0

NEW NORMAL, NEW HABITS



# CONSUMERS MAY CHOOSE TO CONTINUE TO DO SOME TYPES OF THEIR SHOPPING ONLINE.



**#1 GLOBALLY** GROCERY LEADING IN THE UK & US



**#2 GLOBALLY TECHNOLOGY & ELECTRONICS** 



#3 GLOBALLY FASHION & CLOTHING LEADING **IN CHINA & FRANCE** 



NEW NORMAL, NEW HABITS

MOOD: MEDIA

### **CONSUMERS APPRECIATE SOME OF THE NEW OFFERINGS & SERVICES INTRODUCED** AS A RESULT OF THE PANDEMIC.



Having to wear masks while shopping is what **bothers** consumers the most across the globe (46%)

While they most appreciate hand sanitizers at the entrance of stores (38%).

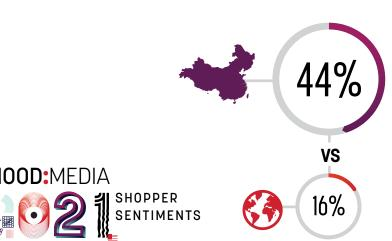
33% of consumers globally have enjoyed Click and Collect/BOPIS and hope to continue to use this service moving forward. US consumers outpace this global average, with 38% of American respondents declaring this intent.



Curbside pickup was also among the most appreciated by Americans, ranking third with 33% of US consumers listing it versus the global average of 19%.



Chinese consumers expressed the greatest appreciation for innovative technologies that brands have introduced during the pandemic. **QR codes on all products to see in** stores and then buy online (34% in China versus the 17%) global average) were the most popular.



Chinese consumers are by far the **most** appreciative of shop assistants wearing masks - the number one measure they would like to continue to see adopted in stores post-pandemic (44% in China versus 16%) elsewhere).



## OUR METHODOLOGY

### **About Censuswide**

The research was conducted by Censuswide, with 8,012 respondents in the UK, US, France and China between 28th May - 01st June 2021. Censuswide abides by and employs members of the Market Research Society which is based on the ESOMAR principles.

### **About Mood Media**

Mood Media is the world's leading on-premise media solutions company dedicated to elevating the Customer Experience. We create greater emotional connections between brands and consumers through the right combination of Sight, Sound, Scent, Social and Systems solutions. We reach more than 150 million consumers each day through more than 500,000 subscriber locations in 100+ countries around the globe. Mood's clients include businesses of all sizes and market sectors, from the world's most recognized retailers and hotels to quick-service restaurants, local banks and thousands of small businesses. For more details: moodmedia.com.



## FOR MORE INFORMATION

### moodmedia.com/gb/2021-shopper-sentiments

**Complimentary Sensory Marketing Consultation** moodmedia.com/gb/contact-us

North American Media Inquiries Caroline Traylor at caroline.traylor@moodmedia.com

#### European/Asian Media Inquiries

Valenting Candeloro at v.candeloro@moodmedia.com

